# Thinking about Communities in Distance Education

Scott Nicholson
Assistant Professor
Syracuse University
School of Information Studies

srnichol@syr.edu

## Conceptualizing the Problem

- Think back to your degrees.
- What memories did you think of?
  - Physical spaces
  - Special events (graduation, parties)
  - Informal talks with faculty and other students in the hall

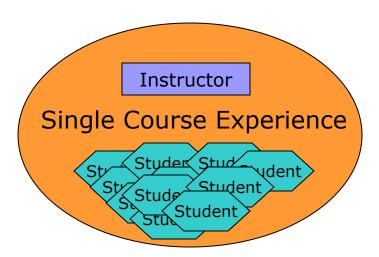
or

• Time spent sitting in class???

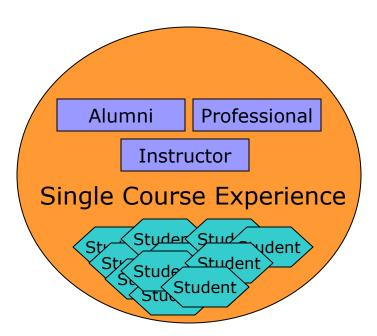
#### The Problem

- We focus on class-based activity
  - It's "the goal"
- What is being left behind?
  - Sense of belonging
  - Community bonds
    - OWith other students
      - In-class AND out of class
    - With faculty
    - With staff
    - With alumni
    - With the profession

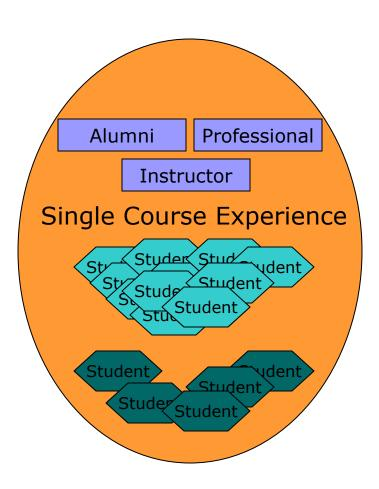
### **One Course**



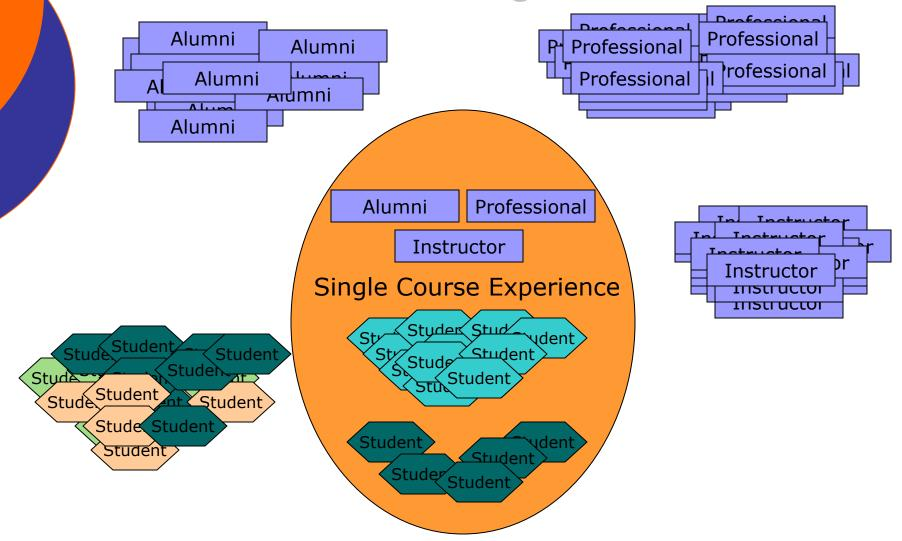
## One Course



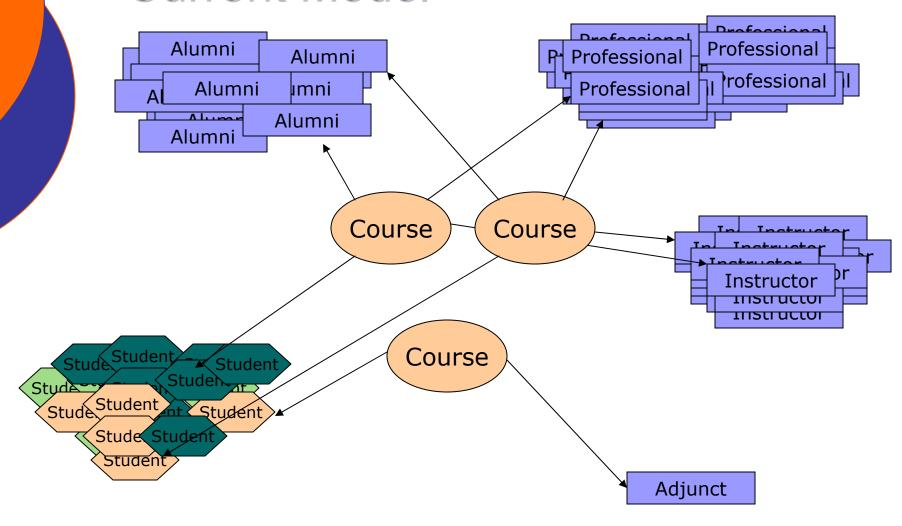
#### **One Course**



# One Course – Larger World



#### **Current Model**



# The Challenge

One instructor = one course

- Building community across courses requires assistance
  - Infrastructure
  - Facilitation
  - Commitment to unseen students
    - OE-mail and telephone = face-to-face

# Where to begin

- Look for existing infrastructure
  - Course Platform
    - OCreate non-course spaces
      - Student <-> Student
      - Student <-> Staff/Faculty
      - Alumni <-> Student <-> Staff/Faculty
  - Discussion Lists
  - Newsletters and Mailings
  - Conferences
- Use what people already use

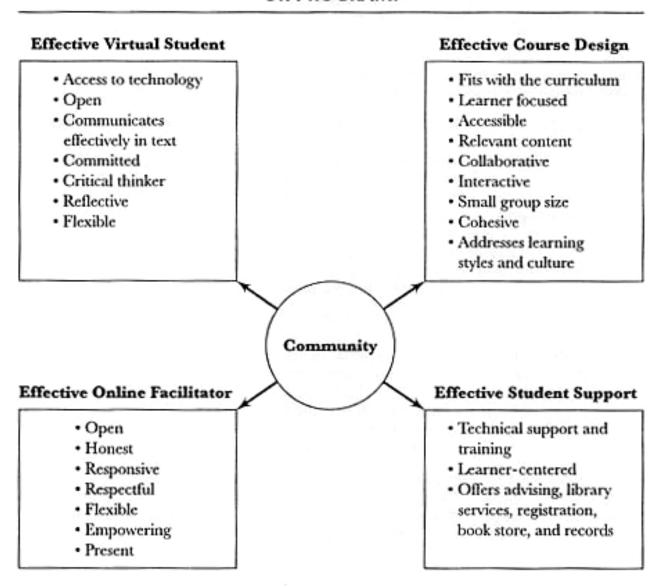
## Thinking about transitions

- Have transitions in place
- Don't lose track of students
- Tie in requirement
- Keeps alumni involved
- Easier to keep professionals
- Keeping the community alive

#### School-Wide Effort

- Accustomed to sharing physical space
  - Community develops naturally
- New mindset for sharing virtual space
  - Community requires additional effort
  - E-mail = student at door
- Think about ways to integrate community-building across program

## FIGURE 10.1. ELEMENTS OF A HIGH-QUALITY ONLINE COURSE OR PROGRAM.



From: Palloff, R. & Pratt, K. (2003). The Virtual Student: A Profile and Guide to Working with Online Learners